

#### Stainless Steel Hatch Fasteners

Izerwaren Order numbers

- 316 Stainless steel hatch fasteners, flush type with separate key
- sea water resistant leak proof
- finish: rolled 316 stainless steel

Installation: Drill hole: 22.5 mm Ø / 7/8" Back set to center hole: 30 mm - 1 3/16"

#### **Ordering Parts Separate:**

43.183	Key,	stainl	ess steel	, triang	ular 8	} mm
42 100	Kov -		4 mi = m = l a	0		

43.180 **Key** zamac, triangular, 8 mm

43.118 Housing: 18 mm + mounting plate 43.130 Housing: 36 mm + mounting plate

43.150 Housing: 50 mm + mounting plate

43.280 Housing: 80 mm + mounting plate

43.112 Cam no. I inward, 12 mm

43.100 Cam no. 2 neutral

43.104 Cam no. 3 outward, 4 mm

43.110 Cam no. 4 outward, 10 mm

43.227 Hook cam (flat) stainless steel distance hook to bolt: 25 mm

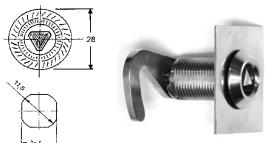
43.295 **Mounting plate** 50 x45 x 1.2 mm stainless steel


#### Hatch fastener sets complete:

Set: Ix housing, Ix mounting plate, Ix cam Keys to be ordered separately

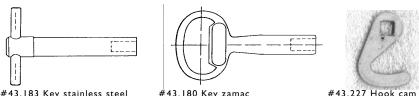
#### To order sets with clearance:

43.206 43.218 43.222 43.228	6 mm - ¼" 18 mm - ¾" 22 mm 7/8" 28 mm   1/8"	(18 mm body) (18 mm body) (18 mm body) (18 mm body)
43.224 43.236 43.240 43.246	24 mm - 1" 36 mm   1 3/8" 40 mm   1 13/16" 46 mm   1 3/4"	(36 mm body) (36 mm body) (36 mm body) (36 mm body)
43.238 43.250 43.254 43.260	38 mm	(50 mm body) (50 mm body) (50 mm body) (50 mm body)
43.268 43.281 43.284 43.290	2 11/16" 68 mm 3 1/8" - 80 mm 3 1/4" - 84 mm 3 1/2" - 90 mm	(3 1/8" size body) (3 1/8" size body) (3 1/8" size body) (3 1/8" size body)

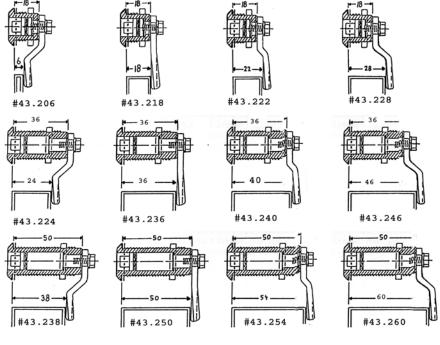


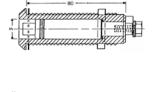


Set: Hatch fastener with mounting plate and cam #43.295 Mounting plate



#43.183 Key stainless steel #43.180 Key zamac #43.227 Hook cam Stainless steel hatch fasteners are now shipped as set with square mounting plate





FOR 8 MM MATERIAL THICKNESS

19 16 30

#43.280; 80 mm (3 I/8")

#43.687K Key operated; Order cam separate.



#43.687K Key operated



43.687K Hatch fastener, key operated (18 mm body)
See also page no 4-3-A-B



Izerwaren Order number

> 43.687K Hatch cam with key 316 stainless steel

finish: satin polished

outside diameter body: 28 mm

cut out: 22.5 mm cam: long 1 3/4"

cam depth: adjustable 3/4"

depending on type of cam. (See below)

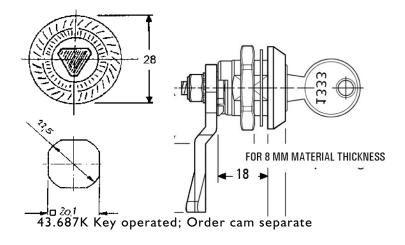
**Strike plate #**43.999 43.999


43.998 Strike plate flush 43.998

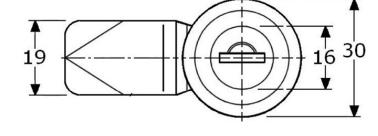
64 x 18 mm 316 Stainless steel

#43.100

#### Cams:
















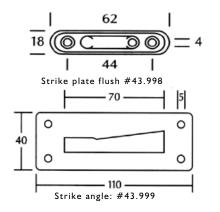
neutral



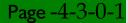








For other cam locks see website / catalog / deck hardware / 316 stainless steel hatch fasteners / Pages 4-3-0-0 a. f.



52



Izerwaren Order numbers

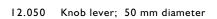
- 316 Stainless steel hatch fasteners, can be used with stainless steel levers
- Hatch fasteners are:
- sea water resistant

• leak proof

finish: body and cam: mill finish Levers: mirror polished



For ordering hatch fastener bodies and cams: See page 4-3 and 4-3-0



12.53F Lever Semi Flush; 143 mm long Extends: 25 mm from surface

14.410 Lever Sable; 105 mm long Extends: 35 mm from surface

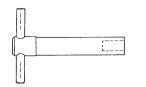
12.527 Lever Standard; 130 mm long

12.045 Lever U shape; 140 mm long

12.5SF Lever Semi Flush Short; 95 mm long Extends: 25 mm from surface



43.261 Hatch fastener with attacked small bar.



43.183 Separate key, stainless steel See: page 4-3



Shown: 36 mm body with 8x8 mm spindle; ... with stainless steel knob #12.050; 50 mm  $\varnothing$ 




Shown: 36 mm body with lever #12.53F; ... lever 143 x 25 mm



Shown: 36 mm body with lever #14.410; ... Lever stainless steel. Size 105 x 30 mm



Lever # 12.527; 135 mm long; stands off 58 mm



Lever #12.045; 142 mm long; stands off 54 mm; 20 mm diameter



Lever #12.547; 132 mm long; stands off 64 mm; 20 mm diameter



Lever #12.5SF; 95 mm long; stands off 25 mm with standard plate; 20 mm wide



#### Stainless Steel Flush Pulls with Cam

# Page 4-3-0-2

Izerwaren Order number

- Stainless Steel Flush Hatch Pulls, with cam polished 316 stainless steel,
- Stainless Steel Hold Down, with threaded bolt, polished 316 stainless steel.

#### 43.5111 Hatch Pulls with cam #43.5111

316 stainless steel finish: mirror polished outside diameter body: 2" cut out: | 3/4"

cam: long 1 3/4" cam depth: from I I/8"to I 3/4" depending on type of cam. (See below)

#### 43.999 Strike plate #43.999

110 x 40 mm

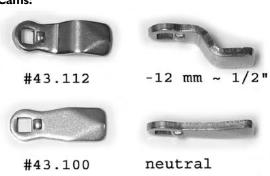
#### 43.998 Strike plate flush 43.998

64 x 18 mm 316 Stainless steel

#### Cams:



Part number #43.5111 Diameter body I I I/I6" Depth body I" Cut hole I 3/4"





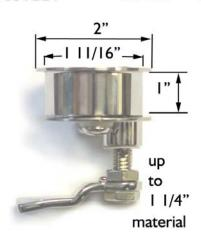


#43.104 4 mm ~ 1/4"



#43.110 +10 mm ~ 3/8"















## 316 Stainless Steel Slam Latches

#### Izerwaren Order numbers

- 316 Stainless steel slam latch with lift ring
- sea water resistant
- slam action when closing
- strike included
- finish: Lift ring polished stainless steel 316;
- body and cam: satin finish

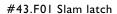
### 43.F01 Slam latch for hatches

Set: Ix latch, I mounting ring with screws; I strike Diameter: 2 3/8"
Built in diameter: 2"

Material thickness: from 1/4"up to 13/16" Spring loaded slam action on latch bolt

#### 43.F02 Slam latch for hatches, with locking with key







Mounting ring; 2 3/8" diameter

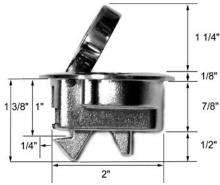
### **SLAM LATCH WITH LIFT RING**

Polished 316 stainless steel





#43.F01 Installation body: Drill hole: 2" Ø















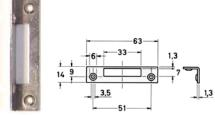


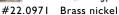
#43.505 Cabinet latch. Flush Slam Latch Mirror Polished 316 Stainless Steel Drill hole: 1 11/16" ~ 43 mm

Designed for ¾ inch ~ 19 mm thick material. All parts high quality 316 stainless steel.

Strike plates:









#22.099 Roller Bolt stainless steel



#23.012 brass nickel



Order numbers

# 43.F01

Set: latch, mounting ring with screws; strike. Diameter: 2 3/8" Built in diameter: 2" Material thickness: from 1/4"up to 13/16" Spring loaded slam action on latch bolt Polished Stainless steel 316:

43.F02 Slam latch for hatch, locking with key

Slam latch for hatches

#### SLAM LATCH WITH LIFT RING



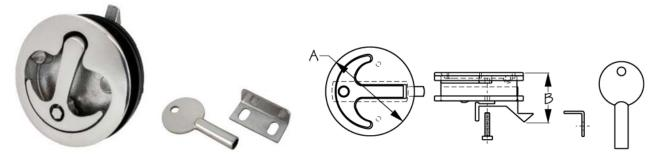
Installation body: Drill hole: 2 1/16" Ø

#### SLAM LATCH WITH PULL LEVER ANCHOR STYLE



#43.831S Flush Slam latch, Pull type. Anchor style lift ring; strike plate included. Pull Out to release. Dimensions: 2 7/16" (A) x 1 1/2" (B) x 2 1/4" (C) x 3/4" (D) Door thickness: 3/4". 316 Stainless Steel Satin Finish

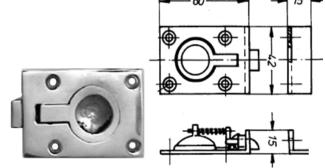
#### SLAM LATCH WITH LIFT RING ANCHOR STYLE



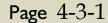
#43.972 Flush Slam latch with lift ring and angle strike plate, locking. Pull Out to release. Dimensions: 2 3/8 diameter (A) x 1 11/16 deep (B) Hole size: 2 inch; Door thickness: 1/4 inch to 3/4 inch 316 Stainless Steel Mirror Polished Finish



#43.974 Slam latch 2 7/16 diameter (A); drill hole 2 3/16 inch, distance (B): 1 3/8" material up to 5/8" thick; 316 polished stainless steel



#46.108 Flush Pull Lift with latch Dimension: 60 x 42 x 15 mm; Pull Out to release Angle strike 15 x 15 x42 mm; Door thickness: 5/8" or 15 mm Polished Chrome Plated Brass



#### Stainless Steel Hatch Fasteners

- Order
- Stainless steel hatch fasteners
- 316 stainless steel
- Sea water resistant
- Heavy duty
- Finish: Polished stainless steel
- Classed by German Lloyd



- 43.954 Hatch fastener with separate lift ring Flush mount with straight cam 316 stainless steel for use with octagon shaped keys
- 43.976 **Hatch fastener with separate** lift ring with roller bearing cam
- 43.1535 Hatch fastener with integrated lift ring With straight cam; 316 stainless steel
- 43.1534 Hatch fastener with integrated lift ring With roller cam; 316 stainless steel
- 43.964 Hatch fastener without lift ring with straight cam; 316 stainless steel
- 43.975 Hatch fastener without lift ring with roller cam; 316 stainless steel
- 43.965 Handle for back mounting For emergency opening



43.999 Strike plate angle I I 0 x 40 mm
43.998 Strike plate flush 62 x 18 mm
43.902 Strike plate 84 x 20 x 12 mm
for roller bearing cam



43.974 Lift handle, removable



Cylinder lock for hatch lock



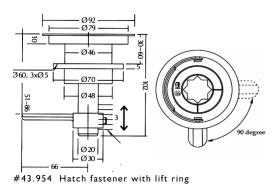
Prevents unauthorized use

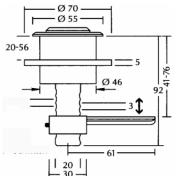
- 43.955 Lift Ring separate
- 43.957 Straight cam separate



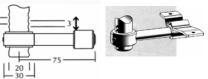
43.958 Roller bearing cam only





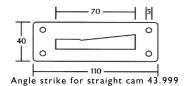


43.964 Hatch fastener with straight cam



roller bearing cam separate; strike 43.902









#43.954 Hatch fastener with lift ring and straight cam



#43.1534 Hatch fastener with lift ring and roller bearing cam #43.1535 Hatch fastener with lift ring and straight cam



#43.975 Hatch fastener no lift ring with roller bearing cam



#43.974 Lift handle, removable



#43.965 Handle for back mounting



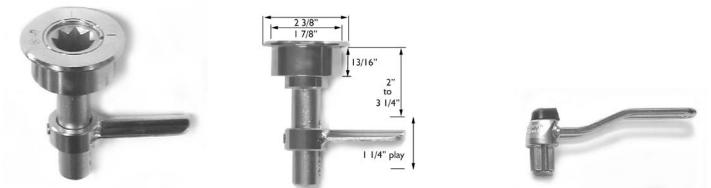
#43.926 Cylinder lock for hatch fastener




#43.954, #43.974, #43.965, #43.998 Full hatch fastener setup with back lever




#### KEY OPERATED HATCH FASTENER WITH CAM KEY SOLD SEPARATE



#43.964 Hatch fastener with cam With roller bearing cam: #43.975







#### HATCH FASTENER WITH LIFTING LEVER



1 7/8 13/16" 2" to 3 1/4 1 1/4" play

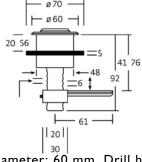


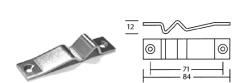


#43.964 Hatch fastener with straight cam #43.975 with roller bearing cam

#43.1534 **NEW** Hatch fastener with lift ring and roller bearing cam #43.1535 with straight cam

#43.974 Turning lever clip on type







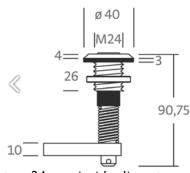
Outer diameter: 60 mm. Drill hole: 48 mm diameter; for up to 25 mm material thickness, with back plastic counter plate see also page 4-3-1.

#43.902 Roller bearing cam

#43.926 Key lock

## TORQING HATCH FASTENER, SPRING LOADED

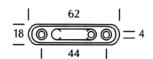






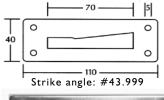
43.1026; 40 mm outside diameter, 24 mm inside diameter.

Key #43.1028 For up to 3/4" material thickness. Cam reach: 2 3/4" By turning key the cam tightens against the strike plate



Strike plate flush #43.998,







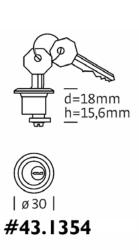
34,5 28 14 100 82 40 7,2 13,2 1,5---

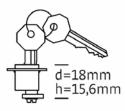
strike with lip #43.142





Showing #43.926 Winch lock with hatch fastener #43.975 with roller bearing cam + strike and lift handle #43.974





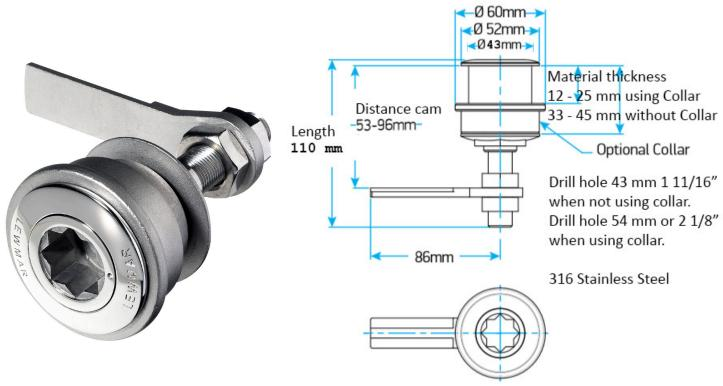













Lewmar hatch fastener #43.894 Minimum Material thickness: 1/2 inch. Max: I 3/4 inch Cam: 3 3/8 inch long. Drill hole I 3/4 inch or 2 I/8 inch when using collar.



Showing all parts included with Hatch Fastener #43.894.

Separate order: Winch handle #43.974





#43.2525 Hatch fastener with straight cam and mounting plate

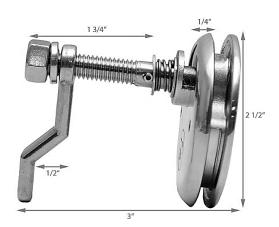
# Drill Hole: 2 1/16 inch diameter

Finish: Polished Stainless Steel
Overall size: 2 7/16 x 2 7/16 inch;

Reach from top to bottom cam: I 1/2 to 2 inch.







#43.1404 Hatch fastener with offset cam (Limited available)

# **Drill Hole: 2 1/8 inch diameter**

Finish: Polished Stainless Steel
Overall size: 2 ½ inch diameter;


Reach from top to bottom cam: from I to 3 inch.



## **COMPRESSING TYPE HATCH FASTENERS WITH CAM**



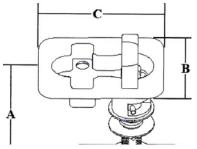







#115.43.52009; Compression Cam Latch with "T" model lift handle and locking key; Straight cam #115.85; Angle cam #115.87 #115.43.52005; non locking

# DIMENSION TOP PLATE: $B \times C = 76 \times 96 \text{ mm} / 3" \times 3 3/4"$



#115.43.52005 Hatch cam lock with key, compression type 90 degree turn
Dimension A = 90 to 79 mm
(Distance to Cam)
Dimension B = 76 mm
Dimension C = 96 mm



Cams: #115.85 straight #115.87 bend; dimension A=23/8 inch dimension B=3/4 inch



Strike #43.998 18 x 6 2 mm





Strike #43.999 40 x 110 mm

please order cams separate

please order strike plates separate









#115.43.52005; Latch non locking; Straight Cam #115.85; Angle cam #115.87

#115.43.52005; Latch non locking;



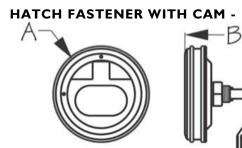


#43.1954 hatch cam lock with lift ring Diameter 3 1/2" Cut hole 3" + Distance Cam from body: 3 3/32 inch to 1 inch



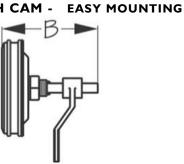
#43.1953 Hatch cam lock with lift ring Diameter 2 25/64" Cut out 2" + 3 1/8 inch to 3/4 inch 3/16 inch

Minimum hatch thickness: 5/16 inch



Hatch fastener #43.1954 (set) Includes: Cam and strike. Dimension A = 3 I/2" diameter Dimension B = 3 3/4" Cut hole 3" diameter Standard spring loaded strike included.



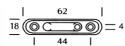


Hatch fastener #43.1953 (set) Includes: Cam and strike. Dimension A = 2 25/64" Dimension B = 3 3/4" Cut hole 2" diameter Standard spring loaded strike included.

#### **OPTIONAL STRIKE PLATES:**

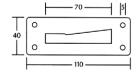
# Strike plate #43.998

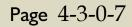




# Strike plate flush #43.999 64 x 18 mm 316 Stainless steel









### Stainless Steel Slam catch

Order numbers • 316 Stainless steel slam catch

• sea water resistant

finish: polished stainless steel 316;

#### **HATCHLIFT**



## 43.F95

Hatch fastener / slam catch 2.6" x1.9" depth: 0.5" thickness top: 1/8" Material thickness: 1/8"

Body electro polished, face mirror polished





43.F99

#43.F95 Polished 316 stainless steel slam catch 2.6" x1.9" depth: .5"



#### 43.555 Hatch Pulls with cam

316 stainless steel finish: mirror polished outside diameter: 4" cut out: 3"

cam: long 3 1/16" cam depth: from 2 1/4"to 2 3/4"

#### 43.557 Hatch Pulls with cam

316 stainless steel finish: mirror polished outside diameter: 2 15/16" cut out: 2 1/8"

cam: long 1 3/4" cam depth: from I 3/16"to 2 3/16"

#### 43.5205 Hatch Pulls with cam 'Compression Style'

316 stainless steel finish: mirror polished outside diameter: 2 7/16" cut out: 2' cam: long 2"

cam depth: from 5/8"to 3"

#### 43.551 Tie down

316 stainless steel finish: mirror polished outside diameter: 4' cut out: 3"

2 bolts: 1/2" x 5 1/2"

#### 43.556 Tie down

316 stainless steel finish: mirror polished outside diameter: 4' cut out: 3" bolt: 1/2" x 3"





#43.557 Locking hatch pull, heavy duty. For Cam sizes: page 4-3-0



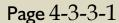
thread allows for 12 mm play #43.5205 Locking hatch pull with 1/8" compression when locking lever Order with cam to fit. More info see page 4-3-3 l



Tie down #43.551; heavy duty - outside diameter: 4"; cutout" 3"; bolts: 3/8: x 5 1/2" Distance Center Bolts: 3 1/2"



#43.556 Tie Down; stainless steel. Outside diameter: 4" cut out: 3" Ix Bolt: 1/2" x 3" 316 stainless steel finish: mirror polished





#### Stainless Steel Flush Small Cam Latch

Order

 Stainless Steel Flush Hatch Cam Latch, with cam polished 316 stainless steel, Outside diameter 2 7/16" (61 mm)



#### 43.5205 Hatch Pulls with cam compression style

316 stainless steel
Outside diameter 2 7/16" (61 mm)
Diameter housing: 2" (51 mm)
Drill hole 2" diameter for installation
Range of 44 mm or 1 3/4 " using 3 cams:

43.5215	Cam short strait	
43.5125	Cam short offset 12 mm	1/2"
43.5235	Cam short offset 25 mm	1"

43.5265	Cam long strait	
43.5175	Cam long offset 12 mm	1/2"
43.5285	Cam long offset 25 mm	

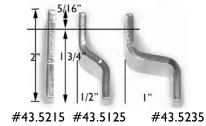
# - Available in 50 mm (2") and 63.5 mm (2.5") sizes - Stainless steel Thread allows for 1/2" mm play Available in 50 mm (2") and 63.5 mm (2.5") sizes - Stainless steel NON-LOCKING

#43.5205 small model - all parts with straight cam showing 3 mm compression style hatch fastener with cam 316 stainless steel

#### 43.999 Strike plate

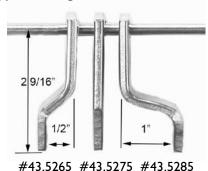


# 3 types of short cams for model 43.5205:



# 43.998 Strike plate flush 64 x 18 mm

#### 3 types of long cams for model 43.5205





Izerwaren Order number

• Stainless Steel Flush Hatch Pulls, with cam polished 316 stainless steel,



#### 43.5255 Big size Hatch Pulls with cam compression style

316 stainless steel Outside diameter 3" (76 mm)
Diameter hole: 2 7/16" (62 mm)
Range of 90 mm or 3 1/2 inch using 3 cams:

43.55215 Long Cam strait Long: 74 mm or 2 7/8 inch 43.55125 Long Cam offset 12 mm or 1/2 inch 43.55185 Long Cam offset 25 mm or I inch Short Cam strait Long: 74 mm or 2 7/8 inch 43.55245 43.55155 Short Cam offset 12 mm or 1/2 inch Short Cam offset 25 mm or I inch


#### 43.999 Strike plate

43.55165

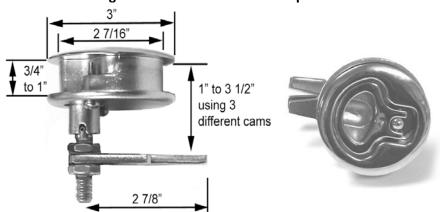


#### Strike plate flush

64 x 18 mm 43.998 316 Stainless steel



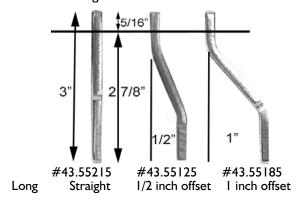
#### Big Size Hatch fastener with compression:



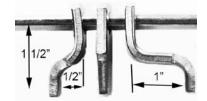
#43.5255 Outside diameter 76 mm or 3" (depicted) Drill hole +2 7/16" diameter for installation Available with 2 7/8" long cams, straight, and offset Range of 54 mm or 2 1/8" between cam options Compression distance: 4/32"

#### PLEASE CHOOSE

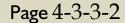
3 long cams for latch #43.5255:



3 short cams for latch #43.5255:



#43.55245 #43.55155 #43.55165 Straight I/2 inch offset I inch offset Short







Izerwaren Order number

- Stainless Steel Flush Hatch Pulls, with cam polished 316 stainless steel,
- Stainless Steel Hold Down, with threaded bolt, polished 316 stainless steel.

#### 43.554N Hatch Pulls with cam #43.554N


316 stainless steel Outside diameter 2" Diameter housing: I II/16" Depth housing: I I/4" Depth to cam: I 3/8" Max depth to cam 2"

# 32.999 **Strike plate #43.999** 110 x 40 mm


#### 43.998 Strike plate flush 43.998 64 x 18 mm 316 Stainless steel

#### Cams available:

#43.227



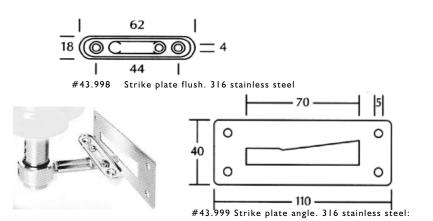
25 mm ~ 1"



## New model43.554N 316 stainless steel

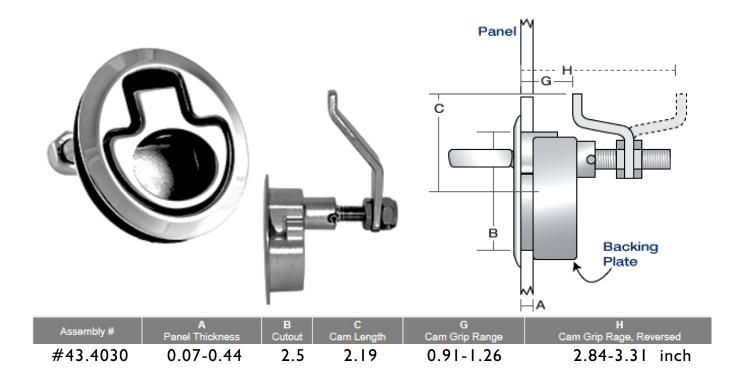
Outside diameter 2"

Diameter housing: I II/I6"
Depth housing: I I/4"
Depth to cam: I 3/8"
Max depth to cam 2"





# #43.4030 - COMPRESSION LATCH; CUTOUT HOLE OF 2 1/2 INCH.




CAST 316 POLISHED STAINLESS STEEL;

HEAVY DUTY QUALITY WITH BACKING PLATE.

With either straight or angle cam. Cam included. Cam depth from top of hatch from 2.84 to 3.31 inch Cam shown on page 4-3-3-1 and page 4-3-3-2





Hatch Pull with locking cam #43.219; 316 Stainless, face plate: 3 3/4 x 3 inch; length shaft: 5 1/8" diameter:1/2"



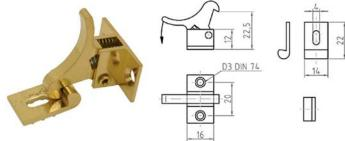
Hatch Pull only #43.217 3  $3/4 \times 3$  inch;



#### Izerwaren Order numbers

#### 21.516 Finger pull (5160/61)

elbow catch with strike, both handed. Cover ring in hole in door: drill 29 mm hole; OD: 34 mm ID: 23 mm



Finger pull #21.516 elbow catch; latch operates by pulling lever with finger, through hole in door. strike plate included; both handed

21.2801 Ring (631.02.801) Brass Polished Diameter 35 mm; 18 mm high;

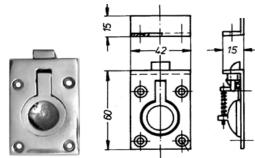
21.2701 Ring (631.02.701) Satin Nickel Diameter 35 mm; 18 mm high;





Brass Cover ring for hole in door:

24.160 Flush Pull Lift with latch (4108)
Brass, polished chrome plated,
Latch comes with strike
Body: 60 x 40 mm -2 3/8" x 1 9/16";
strike 15 x 15 mm - 5/8' x 5/8"
mortise depth: 18 mm - 11/16"



Finger pull catch #24.160 brass chrome plated

46.108 Flush Pull
Brass, polished chrome plated,
Size: 52 x 37 x 13mm
mortise depth: 13 mm 5/8"

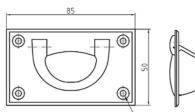




Flush pull #46.108 chrome plated: 52 x 37 mm

46.020 Flush Pull
Brass, polished chrome plated,
Size: 85 x 50 x 13mm
mortise depth: 13 mm ~ 5/8"






Flush pull #46.020 chrome plated brass 85 x 50 x 13 mm; 3 3/8 x 2 x 5/8 inch

43.214 Flush Pull Lift stainless steel 2 1/4" x 3" ~ 57 x 76 mm 316 Cast Stainless steel

43.215 Flush Hatch Lift stainless steel 43.215 Dimension case: 2 1/2" x 1 3/4" 316 Cast Stainless steel

43.216 Hatch Pull stainless steel #43.216
Dimension case: | 1/2" x | 15/16"
316 Cast Stainless steel



#43.214 Flush Pulls 3" x 2 1/4"



#43.215; 1 ¾" x2 1/2"

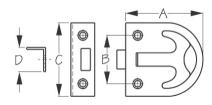


#43.216; 1 1/2" x 1 15/16



Izerwaren Order numbers

#43.83IS Old number: #47.1920





New number: #43.8315 Old number: #47.1920 316 stainless steel Satin Finish Flush Slam latch, Pull type. Anchor style lift ring; strike plate included.

Dimensions: 61 mm long (A) x 58 mm wide (C) x 19 mm deep (D). Door thickness: 19 mm

Dimensions: 2 7/16" (A) x 1 1/2" (B) x 2 1/4" (C) x 3/4" (D) Door thickness: 3/4"

Pull Out to open door / release.

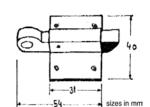
47.22SP Spring loaded catch #43.22SP 40 x 31 mm; 1 1/2" x 7/8"; Throw: 1/2" 304 stainless steel




Strike #43.22ST

Strike for Spring loaded catch I2 x 40 mm 1/2"x I 1/2" 304 stainless steel

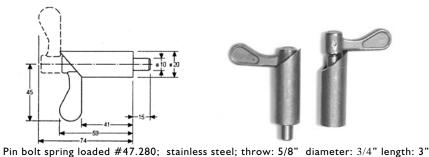
47.280 throw: 5/8" diameter: 3/4"





#47.22SP Spring loaded catch with eye. Plate: 40 x 31 mm; Dimensions: 1 1/2" x 7/8" Stainless steel strike #47.22ST


Pin bolt; stainless steel #47.280; Spring loaded; Weld on type.

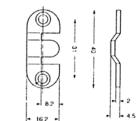


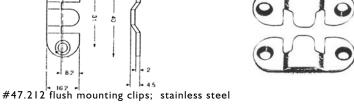
47.212 Flush mounting clips; stainless steel dimensions: 5/8" x 19/16" sold in pairs. Work well for hanging paintings and mirrors on walls and bulkheads.


Small cam lock with click; stainless steel dimensions: 7/8" x 3 3/8" sold in pairs.

47.113 Key; steel nickel plated #47.113









#47.220 cam lock stainless steel for M8 key or spindle

#key 47.113

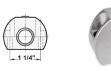


Izerwaren Order numbers



#47.281 Plunger threaded M20 x 1.5;

47.281



Set screw M8 47.293 Bracket for top mounting 15 mm thick x 46 mm wide x 33 mm



47.294 Bracket for side mounting. 15 mm thick x 46 mm wide x 33 mm 47.294 Set Screw M8



Nut M20; 10 mm thick#47.291

47.291



Nut M20; 5 mm thick #47.292

47.2920



Plunger threaded to bracket #64.741 Receiver #23.2424



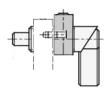
Bracket #64.741 Stainless steel



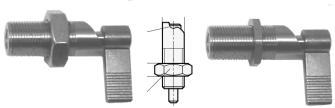
#47.281 Plunger with #47.293 Bracket for top mounting threaded M20 x 1.5; Set screw threaded M8







#47.281 Plunger with #47.294 Bracket for side mounting. threaded M20 x 1.5; Set screw threaded M8



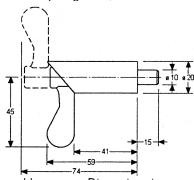
#47.281 Indexing Plunger with 10 mm thick nut #47.291 #47.281 Indexing Plunger with 5 mm thin nut #47.292 threaded M20  $\times$  1.5;





#47.281 Spring Loaded Indexing Plunger threaded M20 x 1.5 Shown with 50 mm diameter threaded thrust roses #15.050 through 10 mm Acrylic. Stainless steel; throw: 5/8"; body diameter: 3/4" Body length: 3"; threaded M20 x 1.5





#47.280 Indexing plunger; stainless steel for weld on apps. Dimensions in mm. Throw: 5/8"; Diameter: 3/4"; Body length: 2 3/8" Spring loaded; Body: 59 mm long; 20 mm diameter; Pin: 10 mm diameter.